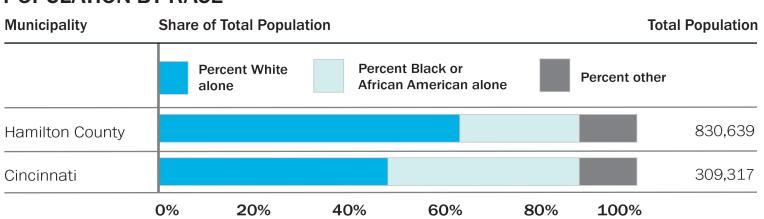
LISC GREATER CINCINNATI

Hamilton County and Cincinnati Local Data Highlights


POPULATION

POPULATION BY RACE



Source: 2020 Census data

MEDIAN HOUSEHOLD INCOME



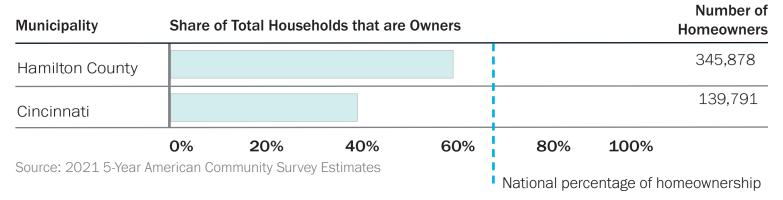
Source: 2021 5-Year American Community Survey Estimates

HOUSING STOCK

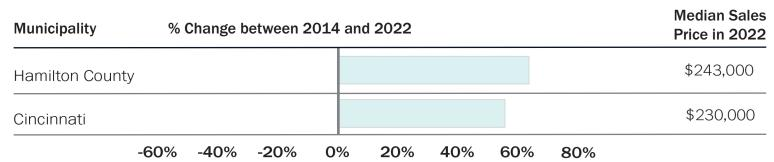
SINGLE-FAMILY HOMES

Municipality	Percent	Percent Single-Family out of All Unit Types				Number of Single- Family Homeowners		
Hamilton County					 		378,737	
Cincinnati							159,928	
	0%	20%	40%	60%	80%	100%		
Source: 2021 5-Year American Community Survey Estimates					National percent single-family			

RATE OF HOMEOWNERSHIP



MEDIAN SINGLE-FAMILY HOME SALE PRICE

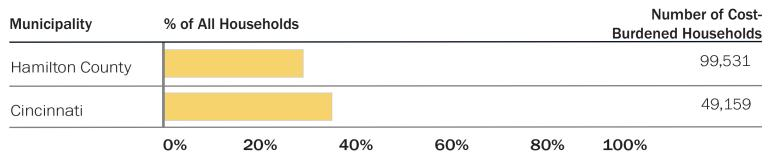


Source: MLS

Adjusted for inflation from 2014 to 2022

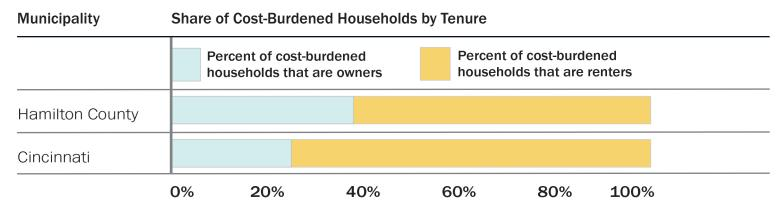
COST BURDEN

COST-BURDENED HOUSEHOLDS



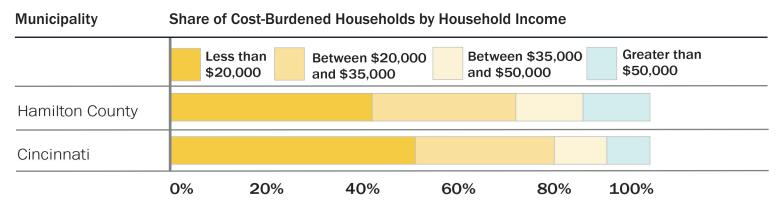
Source: 2021 5-Year American Community Survey Estimates

COST BURDEN BY OWNER/RENTER STATUS



Source: 2021 5-Year American Community Survey Estimates

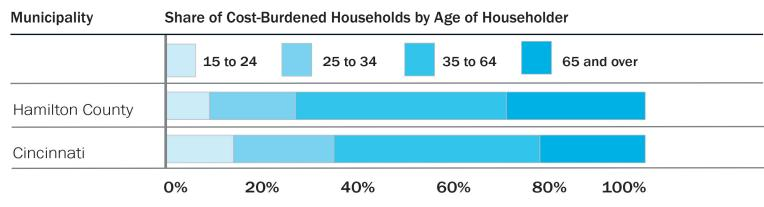
COST BURDEN BY HOUSEHOLD INCOME



Source: 2021 5-Year American Community Survey Estimates

COST BURDEN

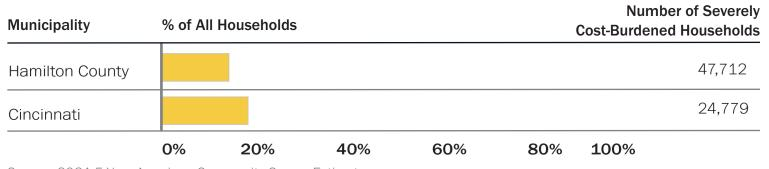
COST BURDEN BY AGE OF HOUSEHOLDER



Source: 2021 5-Year American Community Survey Estimates

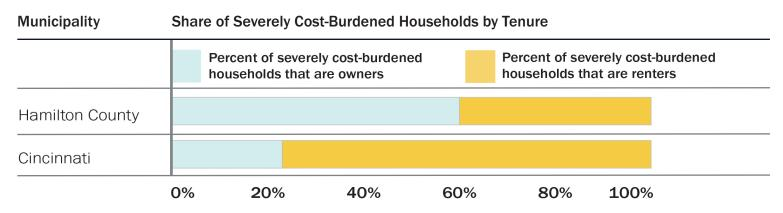
SEVERE COST BURDEN

SEVERELY COST-BURDENED HOUSEHOLDS



Source: 2021 5-Year American Community Survey Estimates

SEVERE COST BURDEN BY OWNER/RENTER STATUS



Source: 2021 5-Year American Community Survey Estimates