





Pawtucket / Central Falls Accelerator Plan Key Findings Presentation

Friday, April 22, 10:00-12:00

RIDOH and Pawtucket/Central Falls HEZ

Welcome and Introductions



Agenda

Welcome & Introductions	15 minutes	10:00-10:15

- Key Findings Presentation with Q&A 65 minutes 10:15-11:20
 - Overview
 - Public Spaces
 - Food and Nutrition
 - Community/Clinical Linkages
- Key Findings Discussions
 25 minutes
 11:20-11:45
- ➢ Planning Process Overview
 10 minutes
 11:45-11:55
- ➤ Next Steps 5 minutes 11:55-12:00



Accelerator Plan Background

- Aim is to develop common goals; metrics; and responsibilities for improved health equity in...
 - Public spaces (e.g., parks, sidewalks, streets, etc.)
 - Food and nutrition (e.g., pantries, accessible food, food delivery options, farmers markets, schools, etc.)
 - Doctor/clinic and community interaction (e.g., how clinic connections to programs, resources, family supports can improve overall health, etc.)
- Pawtucket Central Falls Health Equity Zone
- Bring together partners and residents across Pawtucket and Central Falls to address health inequities.
 - Celebrate the successes of residents and partners.
 - This project allows us to collectively identify next steps and measure progress.
- RIDOH and Accelerator Plan
 - Applied through CDC to improve access to healthy foods; create systems-level change to increase health, wellness, and nutrition; and enhance connection to providers
 - Required components of Accelerator Plan



Objectives



Recognize how Key Findings can inform Accelerator Plan



Learn (and ask clarifying questions) about Key Findings



Discuss Key Findings with colleagues



Understand next steps in planning process

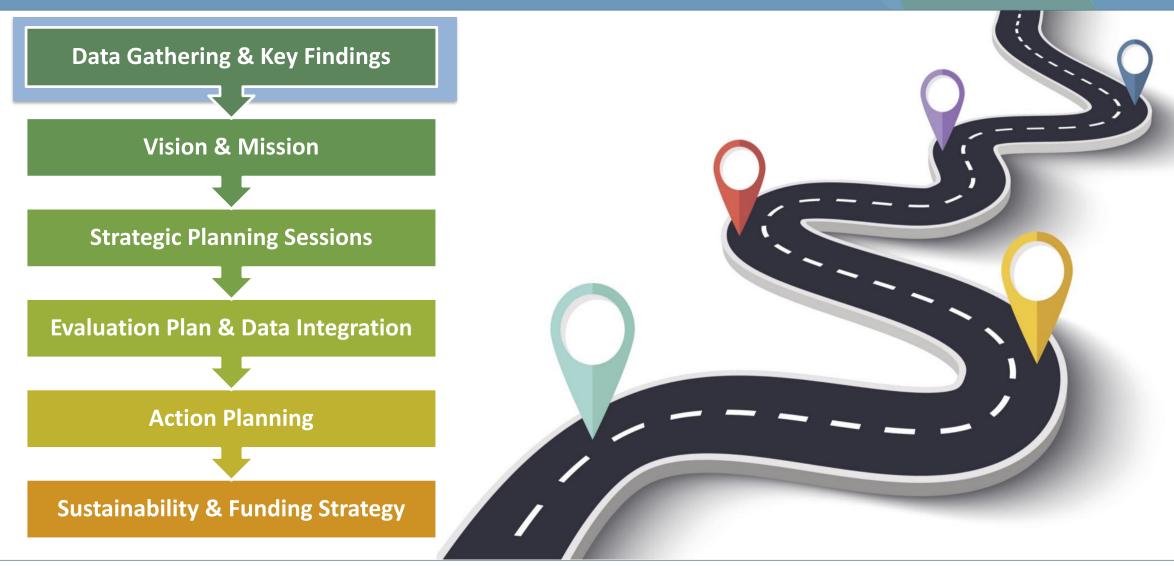


Introductions and Icebreaker

- > Name, pronouns, organization, role
- What is your favorite "healthy" food you enjoy in the warmer months?



Roadmap to Accelerator Plan





Accelerator Plan Requirements and Key Findings

- Vision and Mission
- Target Population
- Focus/Priority Areas
- > Goals
- Objectives
- Strategies/Activities
- Evaluation Plan
- ➤ Responsible Parties ✓
- Action Planning

- = Already defined
- = Accelerator Plan requirements that the Key Findings can inform



10:15-11:20


Key Findings Presentation



Pawtucket/Central Falls Accelerator Plan Priority Areas







PUBLIC SPACES

FOOD & NUTRITION

COMMUNITY & CLINICAL LINKAGES

Overview of Data Collection

Methods

- Document Review
- Focus Groups (4)
- Interviews (6)
- Stakeholder Survey

Questions

- Strengths
- Barriers and Challenges
- Addressing Challenges and Suggestions for Improvement
- Most Impacted Populations
- Potential Partners
- Vision for the Future



Focus Groups, Interviews, and Stakeholder Survey

- Focus Groups (52 participants)
 - PCF HEZ Resident Meeting
 - Pawtucket YMCA
 - Progreso Latino
 - St. Germain Manor

- Stakeholder Survey
 - 44 respondents representing 31 organizations

- > Interviews
 - Senior Center
 - Housing Authority
 - School District
 - Healthcare Navigator
 - Racial Justice Grassroots Agency
 - Harm Reduction and Recovery Support



Limitations

- Community and Stakeholder Perspectives
 - Non-random
 - Small sample size
 - May not be representative of all points of view



Pawtucket and Central Falls - Demographics



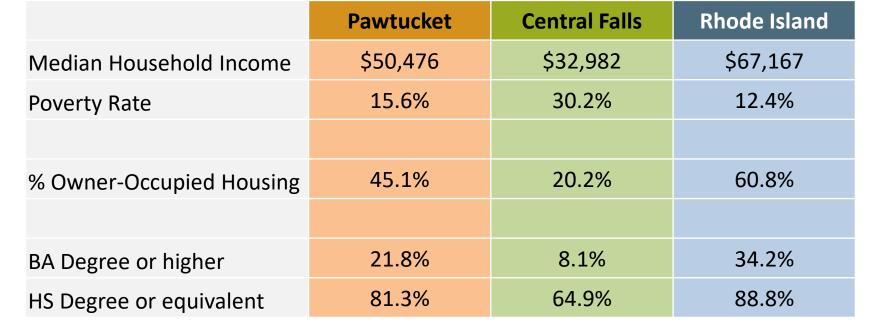
	Pawtucket	Central Falls	Rhode Island
Population			
-Total Population	71,844	19,429	1,057,231
-Population Per Square Mile	8,194.9	16,173.6	870.9
-Median Age	38	30	40
Race			
-White	61.6	48.5%	80.5%
-Black/African American	17.6	12.7%	6.8%
Ethnicity			
-Hispanic (of any race)	25.3%	66.4%	15.4%
Language Spoken at Home			
-Only English	58.0%	32.6%	77.6%
-Spanish	20.5%	56.0%	12.3%

DATA SOURCE: U.S. Census Bureau, American Community Survey 5-Year Estimates, 2015-2019



Pawtucket and Central Falls – Social Drivers of Health









DATA SOURCE: U.S. Census Bureau, American Community Survey 5-Year Estimates, 2015-2019

Public Spaces





Public Spaces - Context

	Pawtucket	Central Falls
Walk Score	71/100	81/100
Transit Score	37/100	36/100
Bike Score	50/100	52/100

DATA SOURCE: walkscore.com

- Central Falls Complete Streets Ordinance, 2018
- > Findings from 2019-2020 HEZ Community Assessment
 - Transportation
 - Street Maintenance
 - Parks and Recreation



Public Spaces - Strengths

- Beautiful green spaces are available and accessible
- Everything in walking distance
- Community gardens

"Everything seems very walkable and there is a plethora of sidewalks in most places" — Stakeholder Survey Respondent





Public Spaces – Barriers and Challenges

Accessibility

- Not easy to get to some parks unless you own a vehicle
- Sidewalks need to accommodate older adults
- Need for clear paths and even pavement

Safety

- Substance use activities
- Homelessness
- Need for safe and well-lit areas

Other

- Lack of community events; limited playgrounds and park courts
- Need for better maintenance of Public Spaces



Public Spaces - Barriers



"When going out late at night, there are many homeless people nearby trying to interact, which makes people feel unsafe." - Focus Group Participant



"There is not enough staffing in the public works department to upkeep the parks. This keeps families, especially young people, away from the park." -Key Informant



"People say they don't want to go out during the winter because they are scared and feel unsafe because the streets are not cleaned properly." -Focus Group Participant



Public Spaces – Suggestions and Solutions Themes

	Survey	Interviews	Focus Groups
Address safety concerns	13	3	11
Increase accessibility	13	4	1
Maintenance	9	2	3
More spaces	8	0	4
Improve bikeability	7	0	0
More events	4	0	1



Note: each cell represents the frequency each theme was mentioned

Public Spaces – Additional Solutions (Potential Strategies)

- Invest in maintenance
- Invest in youth-centric amenities
- Enlarge the urban tree canopy
- Neighborhood safety patrol
- > Bus stops that are clean and well-lit
- More recreational programs and buildings
- Centrally-located green spaces
- More bike lanes and adapt sidewalks for walking



Public Spaces - Vision

- A centrally-located place, safe, clean, and accessible to its residents
- Eco-friendly, green and forested
- Organized and well-maintained






Public Spaces – Impacted Populations & Potential Partners

- ➤ Most Impacted Populations
 - Low-income
 - BIPOC (Black, Indigenous, and People of Color)
 - Disabled
 - Older adults
 - Immigrants and refugees

- Potential Partners
 - Elected officials
 - Community leaders
 - Grassroots organizations



Food and Nutrition





Food and Nutrition - Context

- > Affording adequate food is a challenge for one in six RI households
- > Racial and ethnic inequities in food security persist
- > COVID-19 Pandemic
- > RI Legislative Accomplishments

	Pawtucket	Central Falls	Rhode Island
# of Farmers Markets	1	1	32
Farmers Markets per 100,000 residents	1.4	5.1	3.0
# of Food Pantries	13	2	103
Food Pantries per 100,000 residents	18.1	10.3	9.7
SNAP Caseload	10,018	3,314	89,209
SNAP Caseload per 1,000 residents	13.9	17.1	8.4

DATA SOURCES: 2021 Status Report on Hunger in Rhode Island Rhode Island SNAP Report, May 2021



Food and Nutrition - Strengths

- > Culturally diverse and culturally-specific food outlets
- Local food pantries and soup kitchens
- Farmers market accepts WIC/SNAP

"There's even a training program for at-risk youth called Harvest Kitchen. Train them in culinary skills — they opened a little café venue — they're open now for lunch six days/week — all items are prepared by students — really exciting!" - Key Informant





Food and Nutrition – Barriers and Challenges

- Food affordability
- Low wages and unemployment
- Lack of garden space
- Food swamp and food deserts
- > Lack of regular, reliable transportation to get food
- Nutrition education is needed





Food and Nutrition - Barriers



"Happy with the food programs but they are targeted to seniors; disabled and low-income folks are left behind" - Key Informant



"Disproportionate barriers to access to healthy food. Takes two buses to get to the closest grocery store. If they are unable to get the food distro boxes then they will need to rely on fast food, low-nutrient foods." - Key Informant



"It's really hard to find things and items in the supermarket because the supermarket is empty - they don't have what you are looking for...the vegetables are damaged/have gone bad in the supermarket." - Focus Group Participant



Food and Nutrition – Suggestions and Solutions Themes

	Survey	Interviews	Focus Groups
Improve affordability	46	9	14
Increase accessibility: food trucks, pantries	43	14	11
Community garden	8	3	5
Multilingual and general nutrition education	11	3	2
SNAP benefits improvement (incl. SNAP to undocumented families)	20	1	0



Note: each cell represents the frequency each theme was mentioned

Food and Nutrition – Additional Solutions

- More opportunities and more people eligible to use SNAP
- Improve access to healthy foods in "food deserts"
 - Gardens and food pantries and food trucks
 - Continue food delivery services that worked best during COVID
 - Maximize participation in federal meal programs
- Grant funding to address transportation
- Implement more mobile food programs
- Nutrition education in schools



Food and Nutrition - Solutions

\$

"We're all seeing the high cost of food. There is legislation being introduced today to increase the amount of funding in SNAP benefits and cash assistance for rent." - Key Informant



"Since being connected to Progreso Latino, I am able to get access.

Otherwise I would be trying to choose between a 99-cent tomato that is spoiled or fresh tomato for \$3" - Focus Group Participant

Food and Nutrition - Vision

- Healthy
- > Affordable
- Accessible
- > Equitable
- Diverse
- Culturally appropriate
- Equal and affordable access to healthy option of food choices
- Year-round community garden (greenhouse) in Central Falls






Food and Nutrition – Impacted Populations & Potential Partners

- ➤ Most Impacted Populations
 - Immigrants
 - BIPOC
 - Low income
 - Children
 - Older adults

- Potential Partners
 - Housing authority
 - Local government
 - The community
 - Progreso Latino



Community/Clinical Linkages





Community/Clinical Linkages - Context

	Pawtucket	Central Falls	Rhode Island
No Health Insurance Coverage	6.2%	17.1%	4.5%

- ➤ Rhode to Equity in Pawtucket/Central Falls
 - Builds upon RI Diabetes Health Equity Challenge and existing HEZ infrastructure
 - Utilizes Pathways to Population Health (P2PH) model
 - Increase accessibility of food delivery for PCF residents facing food insecurity

DATA SOURCE: U.S. Census Bureau, American Community Survey 5-Year Estimates, 2015-2019

Community/Clinical Linkages - Strengths

- Chronic disease prevention and management programs
- Access to local community health centers (CHC) like Blackstone Valley CHC
- Range of specialties available
- > Expansion of community health workers



"Community Ambassadors to connect people to different services and agencies. recent focus has been on COVID and vaccines." – Key Informant



Community/Clinical Linkages – Barriers and Challenges

Undocumented families do not qualify for healthcare

- Language barriers and stigma of accessing services
- Lack of awareness of existing programs
- Lack of workforce capacity to staff services
- > Difficult to connect to a mental health provider
- > Difficult to schedule to get the care that the community needs
- Transportation



Community/Clinical Linkages - Barriers



"Access to primary care physicians. No one takes new patients."

Key Informant



"Mental health is an issue due to the limited number of services provided.

There is a shortage of mental health care workers which reduces connection with community." – Key Informant

Community/Clinical Linkages – Suggestions & Solutions Themes

	Surveys	Interviews	Focus groups
Improve transportation	20	4	4
Increase accessibility of services	10	7	1
Address language barriers and cultural stigma	8	1	0
Affordable healthcare	3	0	0









Note: each cell represents the frequency each theme was mentioned

Community/Clinical Linkages – Additional Solutions

- Increase staff diversity
- > Increase access to free clinics
- > Increase homeless shelters
- > Reduce time to see provider



Community/Clinical Linkages - Vision

- **≻** Collaborative
- > Accessible and all-inclusive
- **≻** Affordable
- Access to transportation for clinic check-ups
- A family can receive an appointment within a week of calling



Community/Clinical Linkages – Impacted Populations & Potential Partners

➤ Most Impacted Populations

- Older adults
- Low income
- Disabled
- People experiencing homelessness
- Families who do not drive
- Families without insurance
- Non-English speakers especially Creole, Portuguese

Potential Partners

- School-based and church-based clinics
- Partnership between health care workers and schools to prevent gaps
- Community Ambassadors to connect people to different services
- Progreso Latino



Key Themes – Potential Objective Topics

Priority Area	Theme	Survey	Interviews	Focus Groups
Public Spaces	Safety	13	3	11
	Maintenance & cleanliness	9	2	4
	Accessibility	13	4	1
Food & Nutrition	Accessibility	43	14	11
	Affordability	46	9	14
	Nutrition education	11	3	2
	Community garden	8	3	5
Community Clinical Linkages	Transportation	20	4	3
	Accessibility of services to low-income and undocumented	10	7	1
	Cultural stigma and language barriers	8	1	0
	Affordable healthcare	3	0	0



PCF HEZ and Accelerator Plan

- HEZ Priorities and Projects
 - Task Forces
 - Substance Use & Mental Health
 - Policy Housing Focus
 - Youth Engagement
 - Resident Engagement
 - Additional Facilitation (Rhode to Equity)
 - Food/Nutrition Focus on Delivery
 - PCF CHW Gathering (coming soon with FSRI)
 - Participatory Budgeting

- Accelerator Plan Priority Areas
 - Public Spaces
 - Food and Nutrition
 - Community/Clinical Linkages




11:20-11:45

Key Findings Discussion







What is something that "squared" or resonated with what you already thought about Pawtucket and Central Falls?



What is one thing that made you look at something from a new angle?



What is a thought or question that is still circling around that you would like to explore?



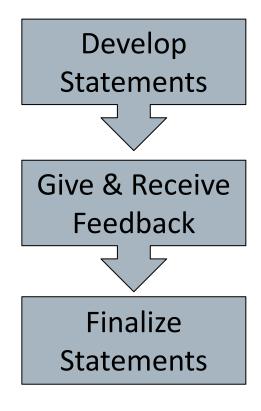
What is something we should we keep in mind as we start planning?

11:45-11:55

Planning Process Overview



The Planning Process

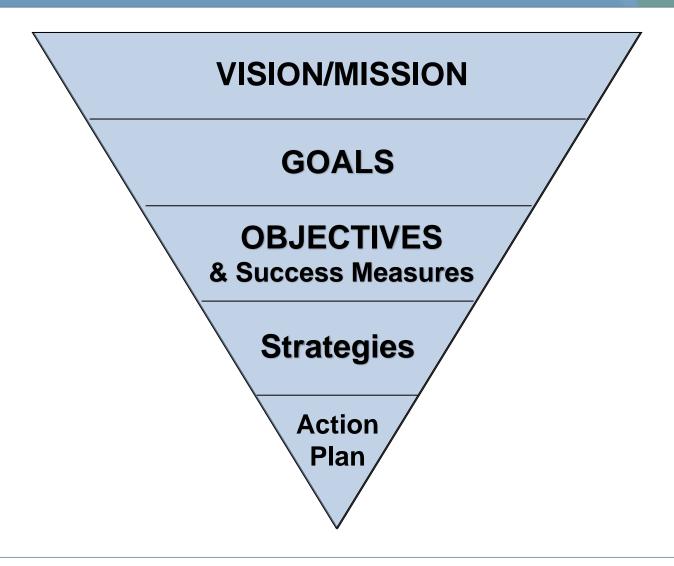


- Work in small groups to develop draft statements.
- Review the work of other groups and provide feedback in the form of like/change/add.
- Use the feedback provided to revise and finalize statements before moving on to the next step.

This process provides all participants with the opportunity to have input into all parts of the plan.



Strategic Planning Model





Vision and Mission

- ➤ A **Vision Statement** is a description of the preferred future you are trying to create as a result of your work
- ➤ A **Mission** is a statement about your central purpose, your reason for being. A mission statement should answer, clearly and succinctly, three key questions:
 - Who do we serve?
 - In what unique ways?
 - For what purpose?



11:55-12:00

Next Steps



Next Steps for Planning

April

Refine Vision and Mission

May

Planning Sessions (develop Goals, Objectives, and Strategies) June

Evaluation Plan & Data Integration

July

Action Planning

August

Sustainability & Funding



